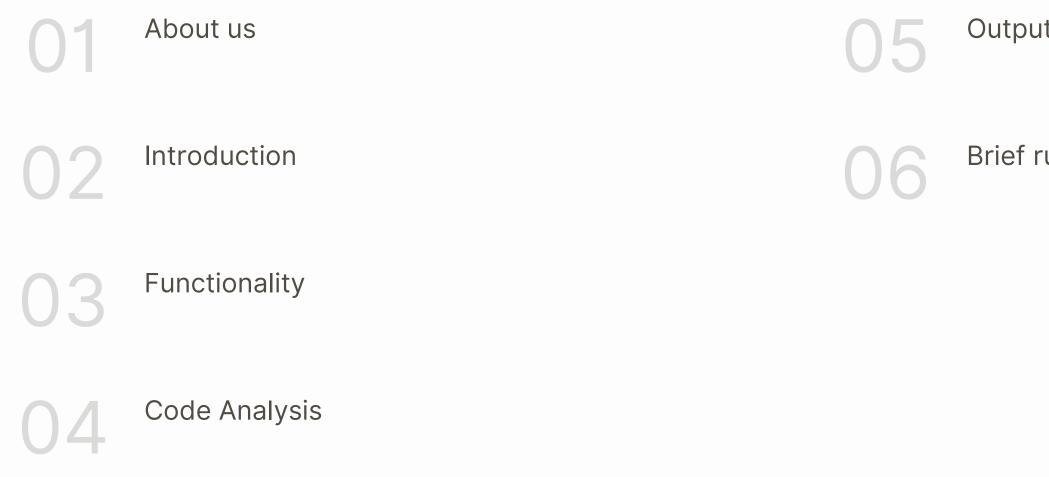


# Basic AI bot

BY AU Noobs team

### TABLE OF CONTENTS



Output example

Brief running of the code




### ABOUT US



### Introduction

## Functionality



### Code Analysis

Library


from transformers import pipeline

#### **Model Loading**

# Load a question-answering model qa pipeline = pipeline("question-answering")

#### Taking in input

# Provide context for the bot to answer questions context = input("Enter a paragraph for the chatbot to use: ")



#### **Exiting code**

while True: break

#### **Answering the question**

```
question = input("\nAsk a question (or type 'exit' to quit): ")
if question.lower() == "exit":
    print("Goodbye!")
```

```
# Get an answer to the question
answer = qa_pipeline(question=question, context=context)
print(f"Answer: {answer['answer']}")
```

### Output Example

Paragraph given was:

"Wasif is a student in Air University who is participating in Gemma 2 Hackathon with two of his friends. This is his first time participating in such an event. Moreover, he is a student of Software Engineering".

#### **Question 1**

Where is Wasif studying?

Ans: AIR university

#### **Question 2**

Has he ever participated in a hackathon before?

Ans: This is his first.



### **Question 3**

What is Wasif studying?

Ans: Software engineering.



## Brief running of Code





### CONTACT US

E-mail	m
University	А
Campus	ls

- nwasifbinzahid@gmail.com
- Air University
- slamabad